## Drupal as a Platform A love affair with automation





## Crowd Participation Is mandatory





# nLightened Design

Co Host Talking Drupal http://talkingdrupal.com/live In business since 2008 Drupal 5.2x





@nicxvan 774.242.2904

## **New Initiative**

#### Module Release Task Force (MRTF)

Module Release Police

#### Version of Drupal Contrib Alliance [VODCA]

Thanks bayousoft and IRC





## **Technology - Then**



ImplementationDesign

Project overhead



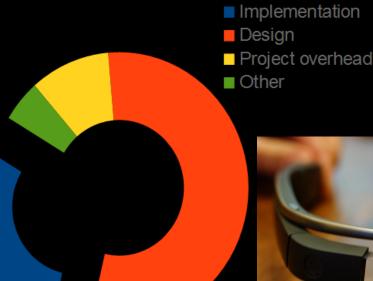








## Technology - Now











## What do people hire us for?

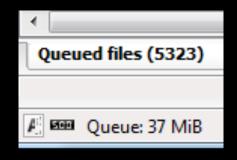
Content Strategy Information Architecture SEO Project Management Design

**Experience!** 





#### In the beginning there was FTP How not to build a Drupal site



## Next there was SSH CLI - a little better!


\$ ls	el/nlightstart/sites/all/modul			
admin_menu	google_analytics	node_export		
checklistapi	insert	pathauto		
colorbox	libraries	profiler_builder		
content_type_overview	metatag	README.txt		
ctools	module_filter	redirect		
date	mollom	strongarm		
entity	nlight_checklist	switchtheme		
faq	nlight_start_blog	token		
features	nlight_start_checklist	uuid	=	
field_collection	nlight_start_default	views		
fpa	nlight_start_events	webform		
fullcalendar	nlight_start_gallery	webform_validation		
galleryformatter	nlight_start_restaurant_menu	wysiwyg		
globalredirect	nlight_start_testimonials	xmlsitemap		

qwaszx@qwaszx-PC ~/devel/nlightstart/sites/all/module \$ tar -zxvf \*.gz





### Drush - a breath of fresh air I don't even see the modules anymore





*a*nicxvan 774.242.2904

## The seed is planted



You have begun to automate tasks

Repetitive Site Prep Repetitive Features Many one time clients Budget

Client's encouragement





## Where are you going? Distributions





*a* nicxvan 774.242.2904

# Build your own

Drupal									
				<b>Q</b> Sea					
Drupal Homepage Your Dashboard	Logged	in as nicxvan	Log out						
Community									
Community Home Getting Involved	Chat	Mailing Lists	Member Directory	Forum					
Apply for permission to create full projects									
View Edit Revisions									
Last updated November 16, 2013.									
After contributing a useful and working module or theme as a sandbox project, you may go through a <b>one-time</b> approval process to get permission to promote it (and future projects) to a full project.									
As successful completion of the project application process results in the applicant being granted the "Create Full Projects" permission, there is no need to take multiple applications through the process.									
The application review volunteers will analyze your code to ensure you are writing secure code, following the coding standards, generally following best practices, familiar with proper usage of the Drupal APIs, and promoting collaboration over competition (i.e., not duplicating functionality already available in other modules). For more details, read what to expect during a review.									





## **Business Advantages**

Consistency Known Starting point Rapid internal prototyping Client Collaboration Inline Documentation RAPID REFUSAL\*\* Security updates\*\*



*a*nicxvan 774.242.2904

## Choosing Features To Feature or not to Feature



What needs to change? How often does it change? How long does it take to change?





# **Scoping Features**

Know your audience Know your team Know your technology DRY Future considerations





Scoping Theming It's trickier than you think!

What to handle in CSS What to handle in Preprocessing What to handle elsewhere

Choosing a base theme





## Tools

Drupal Git Profile Builder Features Strongarm Checklist API FAQ Node Export





# **Tips Tricks and Techniques**

*a*nicxvan 774.242.2904

Do

- Have multiple dev environments
  - To check fresh installs
  - To check upgrade path
- Use version control
- Have a deployment strategy

Do not!

- Recreate features from enabled features
- Override Features [without feature override]
- Fix bugs on live sites



# Contributing & Deployment





*a*nicxvan 774.242.2904

## **End Point**

#### **Drupal Managed**



#### Traditional









# Ok, what is Aegir?

- Drupal GUI control panel
- For drupal by drupal
- Tightly integrated with drush





## What is it continued...

- Install drupal sites by creating a node
- Create multi-server sites
- Create and control multiple code bases
- Allow Clients to create websites with no "back end" exposure
- Fool-proof Update method

http://aegir.nlightstar.com



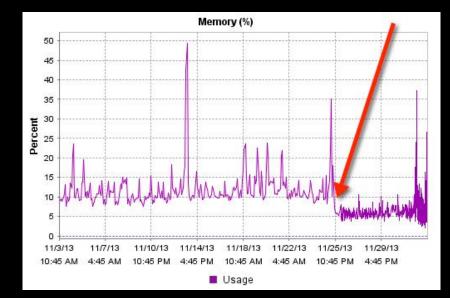


# **Beyond the Distribution**

#### Galaxy

#### @btopro Bryan Ollendyke

- Next logical step
- elms Project abstraction



https://github.com/btopro https://github.com/btopro/galaxy/galaxy https://github.com/btopro/elmsIn-vagrant





## Thank you!

**Questions?** 



